## July 2023 Closed Sales

Median Closed Price

\$615,000



NWMLS brokers sold

6,247

residential homes & condos in total in July 2023



#### July 2023 Closed Sales

Total Dollar Value

\$4,763,019,347

The total dollar value of closed sales for residential homes in July 2023 was

\$4,306,267,270

and was

\$456,752,077

for condominiums



# July 2023 New Construction

**-12.9%** from July 2022

Median
Sales Price

\$705,000



NWMLS brokers sold

721

new construction residential homes & condos in July 2023



## July 2023 Available Inventory



#### **Months of Inventory**

A balanced market is considered to be 4 to 6 months by most industry experts

July 2022 2.01

July 2023 1.76

At the current rate of sales, it would take **almost two months** to sell every home that is active in the NWMLS inventory

-12.6%

from July 2022



## July 2023 Available Inventory



There were
10,982
active listings
in the
database in
July 2023

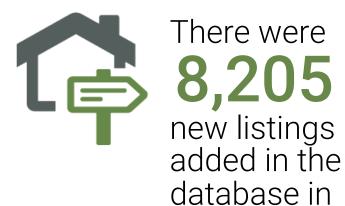


**-28.6%** from July 2022



#### July 2023 New Listings



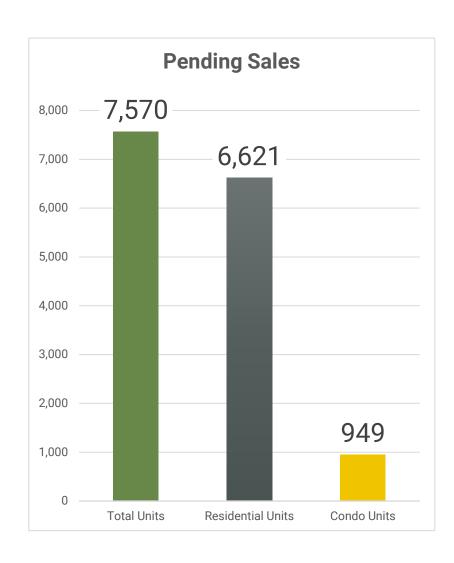


**-30.5%** from July 2022

July 2023



## July 2023 Pending Sales





7,570
total residential units & condo units under contract in July 2023

**-13.7%** from July 2022



# July 2023 Membership



There were

33,289 total NWMLS members & subscribers in July 2023

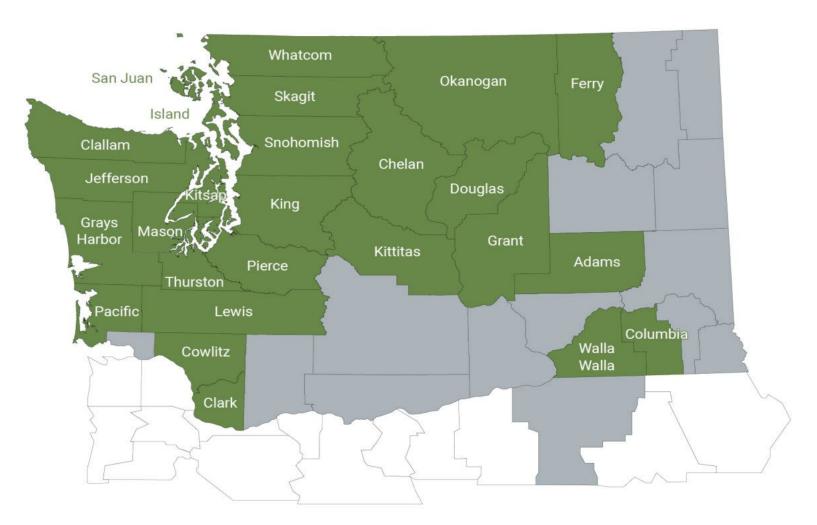


There were

2,591 total NWMLS member offices in July 2023



## July 2023 Coverage Map



This infographic includes information from 26 counties in NWMLS's service area.

Statistical information includes all single family homes and condominiums listed by NWMLS member firms in 26 counties in Washington State. Additional data and statistics are available to NWMLS members and subscribers on www.nwmls.com.

