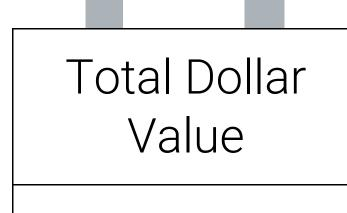
June 2023 Closed Sales







June 2023 Closed Sales

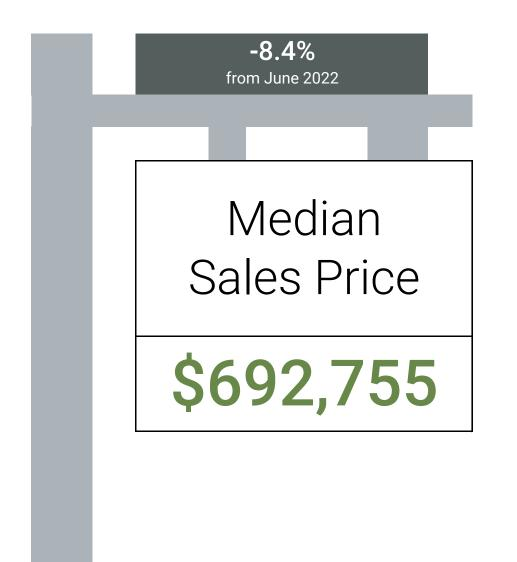


\$5,299,979,867

The total dollar value of closed sales for residential homes in June 2023 was **\$4,791,911,577** and was **\$508,068,290** for condominiums



June 2023 New Construction





NWMLS brokers sold 885

new construction residential homes & condos in June 2023



June 2023 Available Inventory

I	L

Months of Inventory

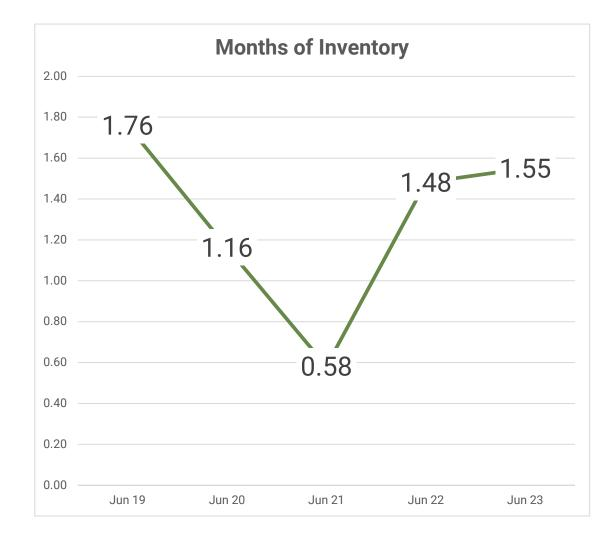
A balanced market is considered to be 4 to 6 months by most industry experts At the current rate of sales, it would take **a month and half** to sell every home that is active in the NWMLS inventory

June 2022	1.48
June 2023	1.55

+4.6% from June 2022



June 2023 Available Inventory

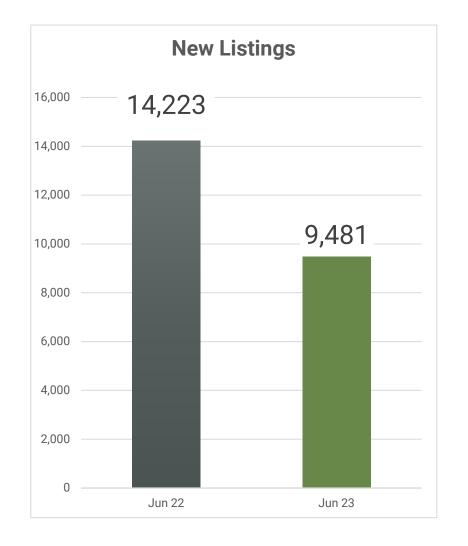


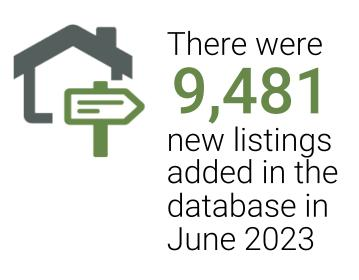


-20.9% from June 2022



June 2023 New Listings

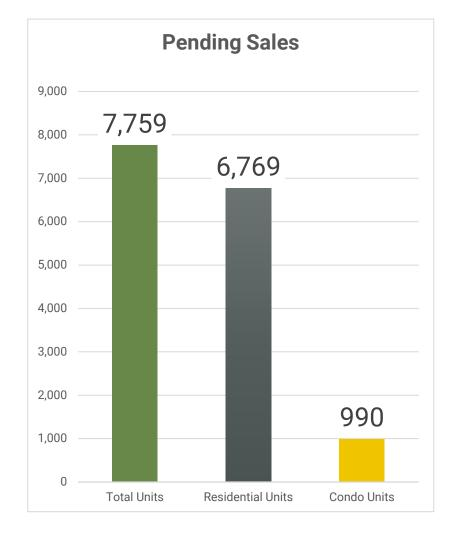




-33.3% from June 2022



June 2023 Pending Sales





There were 7,759 total residential units & condo units under contract in June 2023

-13.2% from June 2022



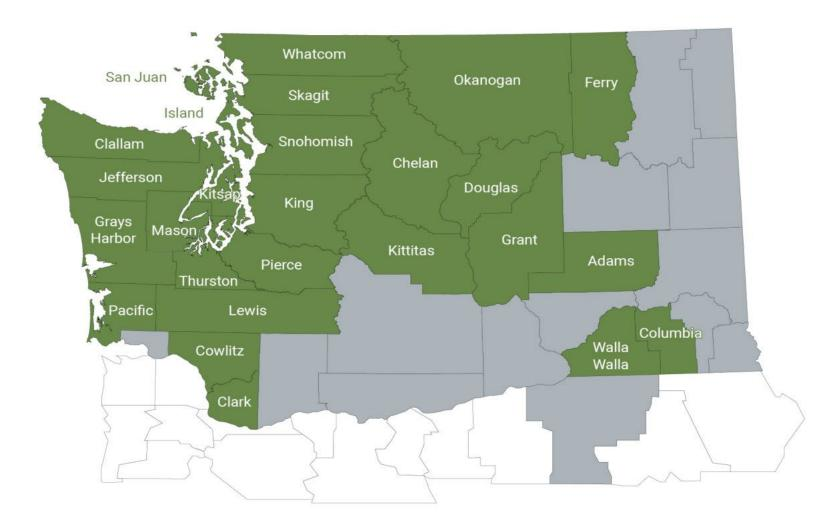
June 2023 Membership



There were **33,352** total NWMLS members & subscribers in June 2023 There were 2,589 total NWMLS member offices in June 2023



June 2023 Coverage Map



This infographic includes information from 26 counties in NWMLS's service area.

Statistical information includes all single family homes and condominiums listed by NWMLS member firms in 26 counties in Washington State. Additional data and statistics are available to NWMLS members and subscribers on www.nwmls.com.

