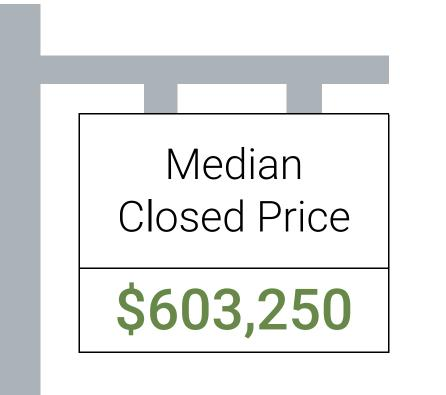
## **April 2023 Closed Sales**







## **April 2023 Closed Sales**



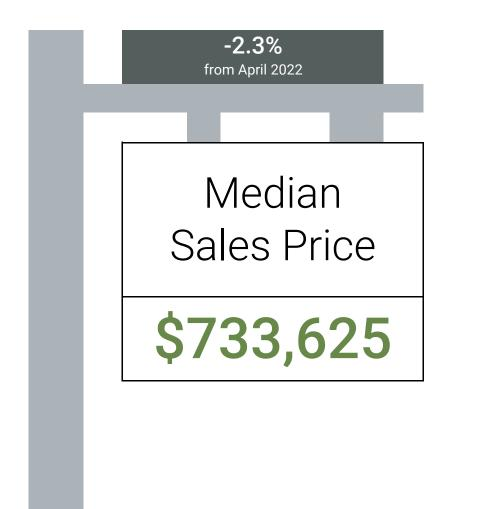
## \$4,002,359,273

The total dollar value of closed sales for residential homes in April 2023 was \$3,598,028,827 and was \$404,330,446

for condominiums



## **April 2023 New Construction**





# NWMLS brokers sold **754**

new construction residential homes & condos in in April 2023



## April 2023 Available Inventory

ſ	
н.	н.
	н.

#### **Months of Inventory**

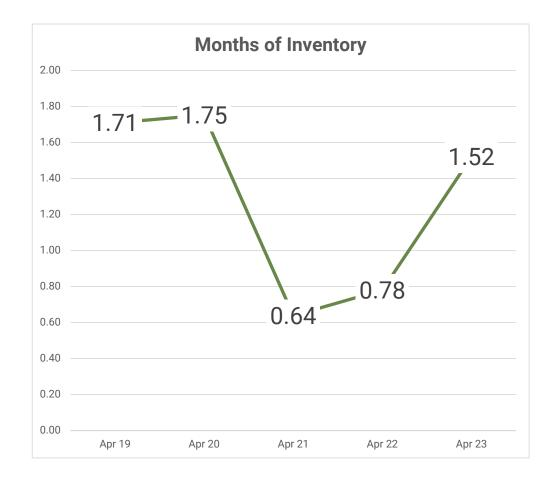
A balanced market is considered to be 4 to 6 months by most industry experts At the current rate of sales, it would take **a month and half** to sell every home that is active in the NWMLS inventory

April 2022	0.78
April 2023	1.52

**+94.7%** from April 2022



## April 2023 Available Inventory



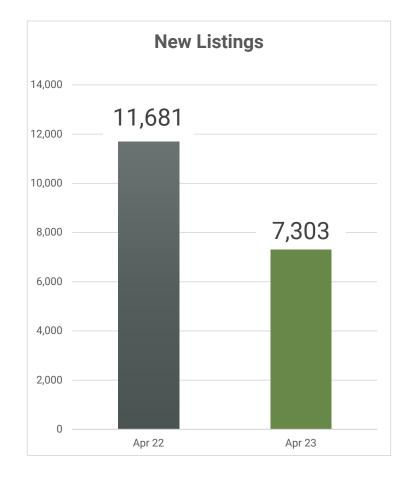
There were **8,114** active listings in the database in April 2023



+24.6% from April 2022



## **April 2023 New Listings**

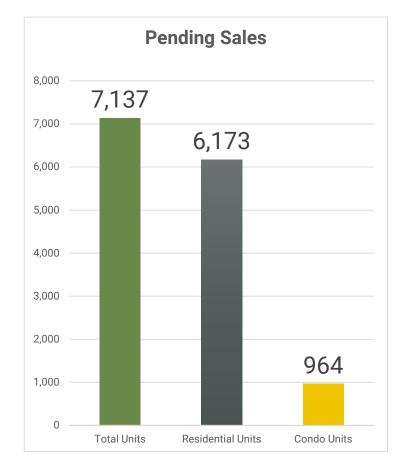




-37.5% from April 2022



## **April 2023 Pending Sales**





-26.9% from April 2022



### April 2023 Membership



There were **33,516** total NWMLS members & subscribers in April 2023 There were 2,587 total NWMLS member offices in April 2023



## April 2023 Coverage Map



This infographic includes information from 26 counties in NWMLS's service area.

Statistical information includes all single family homes and condominiums listed by NWMLS member firms in 26 counties in Washington State. Additional data and statistics are available to NWMLS members and subscribers on www.nwmls.com.

