January 2023 Closed Sales

Median Closed Price

\$557,250



NWMLS brokers sold

3,264

residential homes & condos in total in January 2023



January 2023 Closed Sales

Total Dollar Value

\$2,182,610,673

The total dollar value of closed sales for residential homes in January 2023 was

\$1,982,516,764

and was

\$200,093,909

for condominiums



January 2023 New Construction

+1.5% from January 2022

Median
Sales Price

\$735,990



NWMLS brokers sold

488

new construction residential homes & condos in in January 2023



January 2023 Available Inventory



Months of Inventory

A balanced market is considered to be 4 to 6 months by most industry experts

January 2022 0.61

January 2023 2.52

At the current rate of sales, it would take **two and a half months**

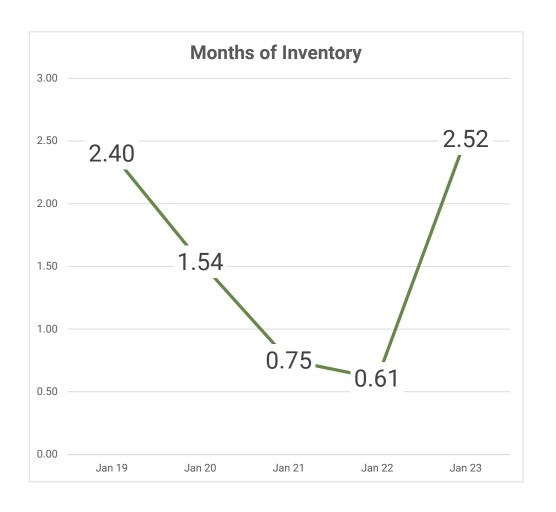
to sell every home that is active in the NWMLS inventory

+314.2%

from January 2022



January 2023 Available Inventory



There were **8,220**active listings in the database in January 2023



+165.8% from January 2022



January 2023 New Listings

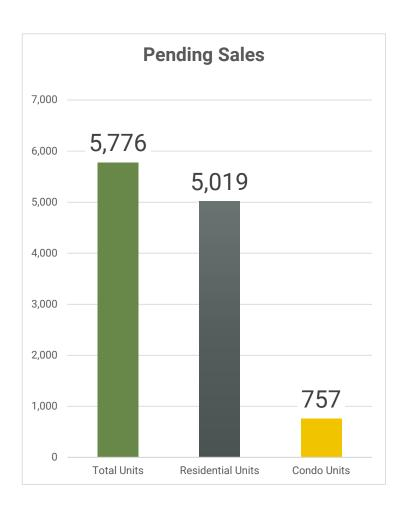


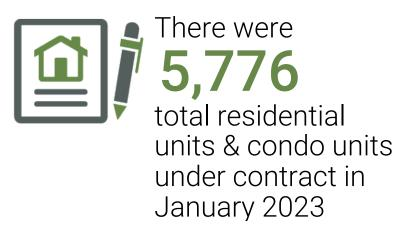


-16.9% from January 2022



January 2023 Pending Sales





-9.0% from January 2022



January 2023 Membership



There were

33,613 total NWMLS members & subscribers in January 2023



There were

2,589 total NWMLS members offices in January 2023



January 2023 Coverage Map



This infographic includes information from 26 counties in NWMLS's service area.

Statistical information includes all single family homes and condominiums listed by NWMLS member firms in 26 counties in Washington State. Additional data and statistics are available to NWMLS members and subscribers on www.nwmls.com.

