





The median closed price for residential homes & condos increased

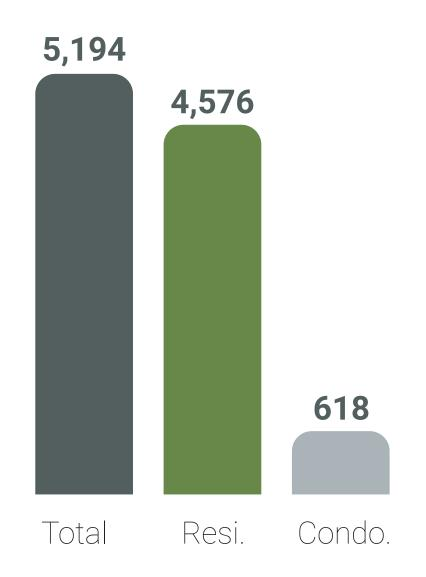
+0.9% from November 2021





# NWMLS brokers sold 5,194

residential homes & condos in total in November 2022







The total dollar value of closed sales for residential homes in November 2022 was

#### \$3.35 Billion

and was **\$328 Million**for condominiums









NWMLS brokers sold

683

new construction residential homes & condos in November 2022





#### Months of Inventory

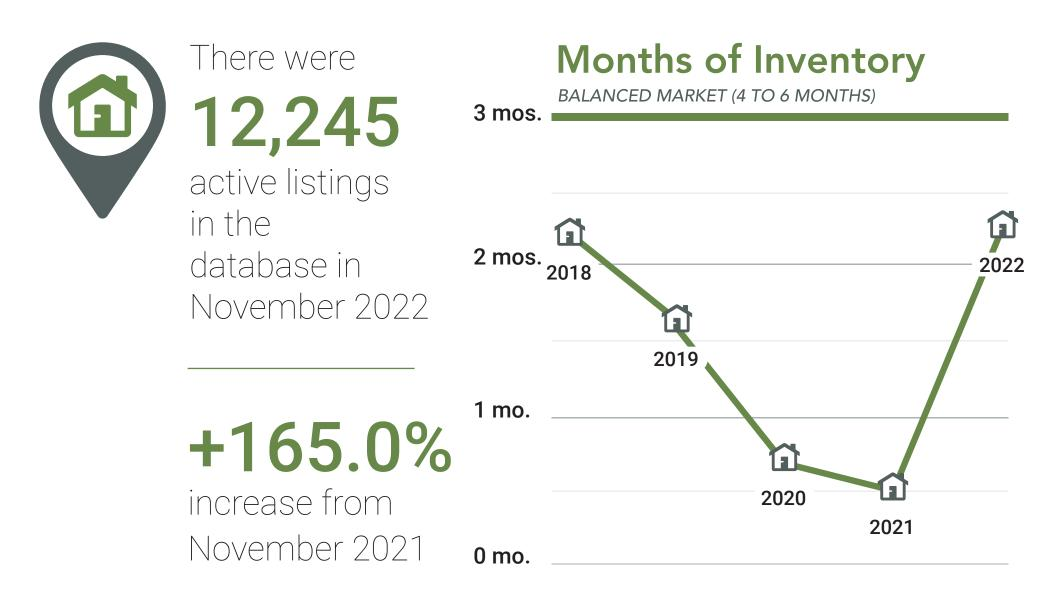
A balanced market is considered to be 4 to 6 months by most industry experts

November 2021 - **0.51** November 2022 - **2.36**  At the current rate of sales, it would take **a little more than 2 months** to sell every home that is active in the NWMLS inventory

### +357.9%

increase from November 2021

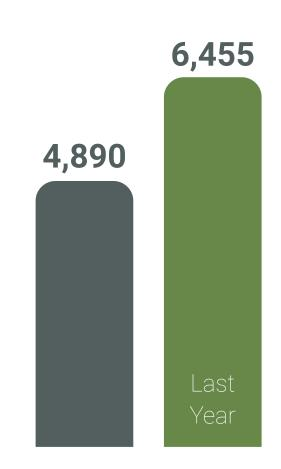
#### Wovember 2022 Available Inventory







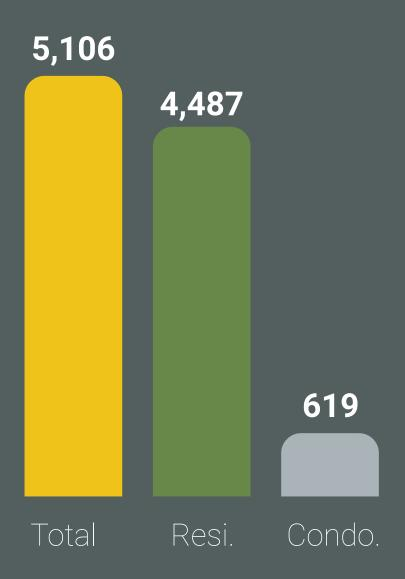




New Listings

Copyright © 2022 - Northwest Multiple Listing Service







## There were **5,106**

total residential units & condo units under contract in November 2022





total NWMLS members & subscribers in November 2022

There were 2,609

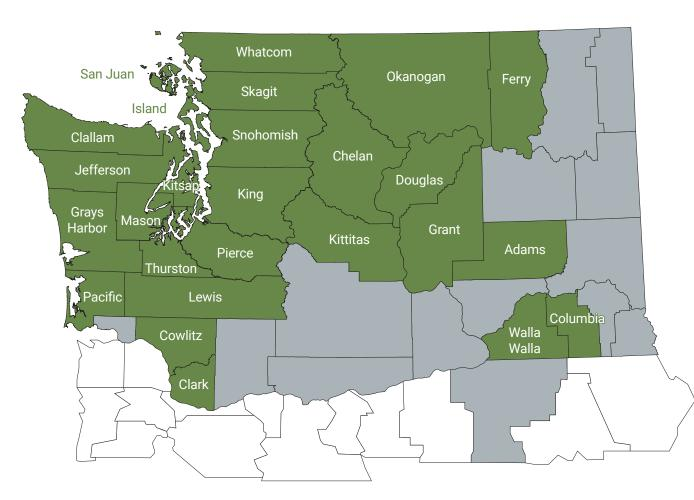
total NWMLS member offices in November 2022

+0.8% increase from November 2021

+0.5% increase from November 2021

Copyright © 2022 - Northwest Multiple Listing Service

#### A November 2022 Coverage Map



This infographic includes information from 26 counties in NWMLS's service area.

Statistical information includes all single family homes and condominiums listed by NWMLS member firms in 26 counties in Washington State. Additional data and statistics are available to NWMLS members and subscribers on www.nwmls.com.