NWMLS Market Snapshot

JUNE 2022

Copyright © 2022 - Northwest Multiple Listing Service

NWMLS JUNE 2022 CLOSED SALES





The median closed price for residential homes & condos increased

10.4%

from June 2021

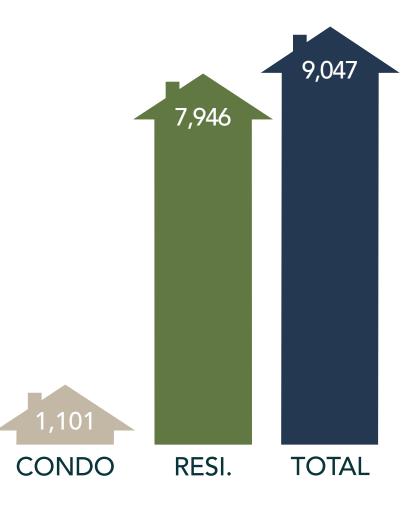
NWMLS JUNE 2022 CLOSED SALES



NWMLS brokers sold

9,047

residential homes & condos in total in June 2022



NWMLS JUNE 2022 CLOSED SALES




The total dollar value of closed sales for residential homes in June 2022 was \$6.61 Billion and was \$640 Million for condominiums

NWMLS JUNE 2022 NEW CONSTUCTION



NWMLS brokers sold **763**

new construction residential homes & condos in June 2022



\$756,650

Median Sales Price in June 2022

Increase of **11.7%** compared to sales prices in June 2021

NWMLS JUNE 2022 AVAILABLE INVENTORY



Months of Inventory

A balanced market is considered to be 4 to 6 months by most industry experts



At the current rate of sales, it would take

1.48 months

to sell every home that is active in the NWMLS inventory

NWMLS JUNE 2022 AVAILABLE INVENTORY

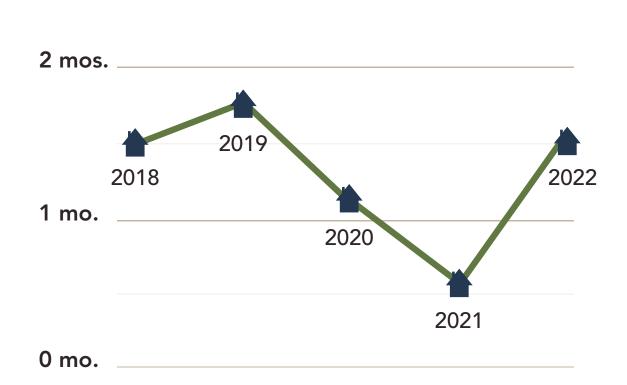
3 mos.



There were

13,405

active listings in the database in June 2022



Months of Inventory

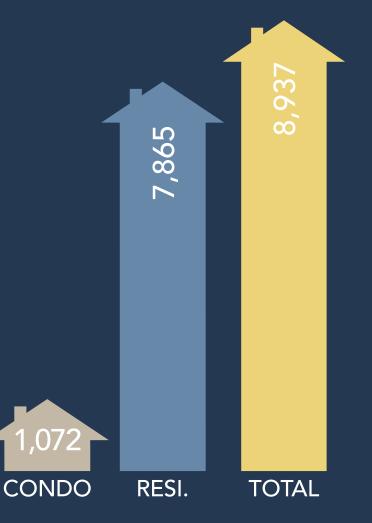
A balanced market is considered to be 4 to 6 months by most industry experts

NWMLS JUNE 2022 NEW LISTINGS





NWMLS JUNE 2022 PENDING SALES





NWMLS JUNE 2022 MEMBERSHIP



There were **34,579**

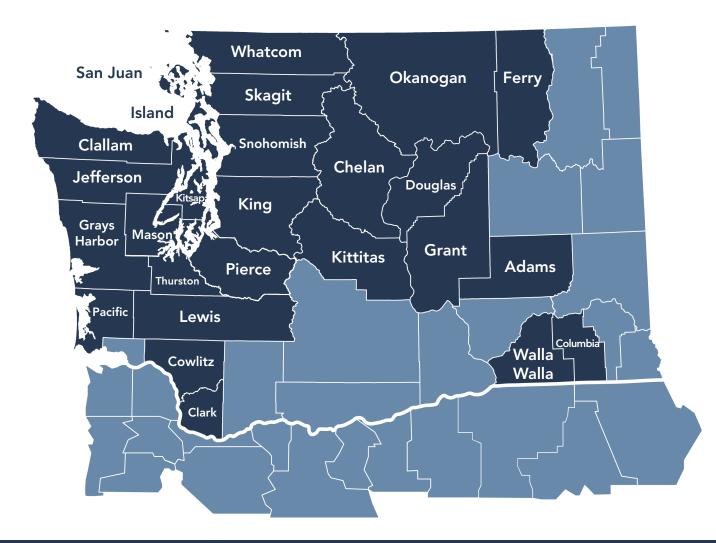
total NWMLS members & subscribers in June 2022

> Increase of 4.3% from June 2021



There were 2,630 total member offices in June 2022

> Increase of **1.9%** from June 2021



This infographic includes information from 26 counties in NWMLS's service area.

Statistical information includes all single family homes and condominiums listed by NWMLS member firms in 26 counties in Washington State. Additional data and statistics are available to NWMLS members and subscribers on www.nwmls.com.

Copyright © 2022 - Northwest Multiple Listing Service. Unaltered infographics can be shared and redistributed. ALL RIGHTS RESERVED.

